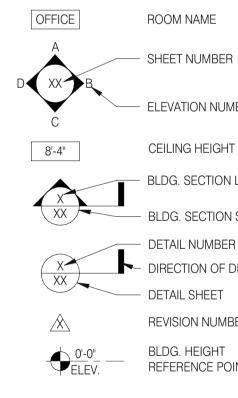
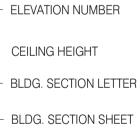
TACO BELL **18550 E. WARREN AVE DETROIT, MI 48236**

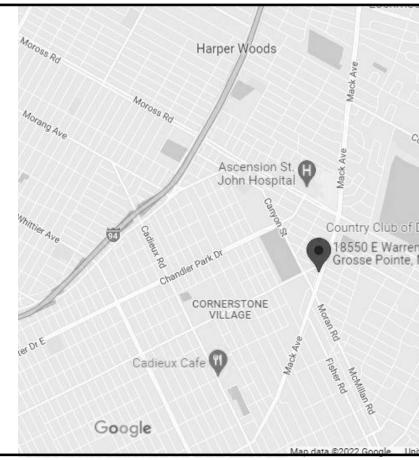


- A. ALL WORK SHALL CONFORM TO THE 2015 EDITION OF THE MICHIGAN BUILDING CODE, AND ALL OTHER APPLICABLE CODES, STANDARDS, AND REGULATIONS OF THE CITY OF DETROIT AND COUNTY OF WAYNE
- B. IT IS INTENDED THAT A COMPLETE OCCUPIABLE BUILDING PROJECT IS PROVIDED
- C. THE GENERAL CONDITIONS OF THE CONTRACT FOR CONSTRUCTION (A.I.A. A201 LATEST EDITION) ARE A PART OF THESE CONTRACT DOCUMENTS. A COPY IS ON FILE AT THE ARCHITECT'S OFFICE.
- D. DRAWINGS ARE BASED ON A SURVEY, DATED OCTOBER 22, 2019 PREPARED BY NOWAK & FRAUS ENGINEERS AND IS INCLUDED IN THESE DOCUMENTS.
- E. THIS BUILDING HAS BEEN DESIGNED IN ACCORDANCE WITH THE RECOMMENDATIONS OF A GEOTECHNICAL INVESTIGATION DATED MAY 28, 2021 BY INTERTEK PSI. THE REPORT IS PART OF THESE CONTRACT DOCUMENTS, AND THE CONTRACTOR IS RESPONSIBLE FOR CARRYING OUT ITS RECOMMENDATIONS, THOUGH SOME MAY NOT BE SPECIFICALLY DETAILED ON THE PLANS.
- F. DO NOT SCALE THESE DRAWINGS. VERIFY ALL DIMENSIONS AND CONDITIONS IN THE FIELD. ANY DISCREPANCIES IN THESE DRAWINGS SHALL BE BROUGHT TO THE ATTENTION OF THE ARCHITECT PRIOR TO STARTING WORK.
- G. ALL PROPOSED SUBSTITUTIONS SHALL BE APPROVED BY THE TACO BELL CORPORATE BRAND DESIGNER OR CONSTRUCTION MANAGER, IN WRITING, PRIOR TO INSTALLATION.
- H. RETAIN THE PROJECT GEOTECHNICAL ENGINEER TO PROVIDE OBSERVATION AND TESTING SERVICES DURING THE GRADING (INCLUDING UTILITY TRENCHES) AND FOUNDATION PHASE OF CONSTRUCTION AS RECOMMENDED IN THE GEOTECHNICAL REPORT. ALL TESTING AND INSPECTION REPORTS, INCLUDING FINAL SUMMATION LETTER, SHALL BE SUBMITTED TO THE BUILDING DEPARTMENT AND OWNER. G.C. SHALL CERTIFY PAD ELEVATION PRIOR TO START OF FOUNDATION WORK.
- SUBMIT, PAY FEES AND OBTAIN ALL PERMITS ASSOCIATED WITH THE PROJECT EXCEPT GENERAL BUILDING PERMIT. THIS INCLUDES, BUT IS NOT LIMITED TO ELECTRICAL, MECHANICAL, PLUMBING, FIRE SPRINKLER, HOOD ANSUL, OR OTHER RELATED FIRE PERMITS, ENCROACHMENT PERMIT, ETC. YUM BRANDS WILL PAY FOR "CONNECTION FEES" ASSOCIATED WITH UTILITY PERMITS. PAY FOR TEMPORARY FACILITIES FEES AS REQUIRED TO COMPLETE THE WORK IN A TIMELY MANNER.
- J. PROVIDE EACH SUBCONTRACTOR WITH A COMPLETE AGENCY-PERMITTED DRAWING SET AT TIME OF CONSTRUCTION.
- K. ALL ABBREVIATIONS INCLUDED FOLLOW INDUSTRY STANDARDS. CONTACT ARCHITECT IF ANY ABBREVIATIONS ARE NOT CLEAR.
- L. GC SHALL SUPPLY AND INSTALL ALL ASPECTS OF THE PROJECT DESCRIBED IN THIS DRAWING SET UNLESS OTHERWISE NOTED. SEE SCOPE OF WORK FOR EXCEPTIONS.
- M. GRAPHIC AND WRITTEN INFORMATION ON DRAWINGS SHALL BE COORDINATED WITH ALL TRADES PRIOR TO INSTALLATION.
- N. ALL MATERIALS STAGED TO BE USED FOR CONSTRUCTION SHALL BE PROTECTED FROM EXCESSIVE MOISTURE. IF THEY ARE EXPOSED TO MOISTURE THEY SHOULD BE ADEQUATELY DRIED AND INSPECTED FOR COMPLIANCEWITH MINIMUM QUALITY STANDARDS BEFORE ENCAPSULATED INTO THE BUILDING.
- O. ALL PAINTS, ADHESIVES, COATINGS AND SEALANTS USED INSIDE THE BUILDING SHALL HAVE A LOW VOC CONTENT.





GENERAL DRAWING SYN



PROJECT GENERAL NOTES

VICINITY MAP

			C	CAUTION: IF THIS SHEET IS	NC ePLAN PLAN REVIEW
	LEGAL JURISDICTION: BUILDINGS, SAFETY, ENGINEERING AN BUILDING CODE: 2015 MICHIGAN BUILDING CODE	ND ENVIRONMENTAL DEPARTMENT			Buildings, Safety Engineering & Environmental Department
	ACCESSIBILITY: ICC A117-2009 MECHANICAL: 2015 MICHIGAN MECHANICAL CODE		SHEET ISSUED ON DATE INDICATED, <u>NO</u> MODIFICATIONS		Detroit Date: 02/21/23
	PLUMBING:2018 MICHIGAN PLUMBING CODEELECTRICAL:2017 NATIONAL ELECTRIC CODE		TITLE/GEN. CONDITIONS	07.19	
	FIRE:2015 NFPA 1, FIRE CODEENERGY:2015 MICHIGAN ENERGY CODEHEALTH:MICHIGAN PUBLIC HEALTH CODE		G1.0 GREEN CHECKLIST SHEET G2.0 TRASH ENCLOSURE DETAILS		GPD GROUP Professional Corporation
BELL	BUILDING AREA: 1,772 S.F. GROSS		G2.1 TRASH ENCLOSURE DETAILS G3.0 PEST PREVENTION GUIDE		520 S. MAIN STREET, SUIT 2531 AKRON, OH 44311 330.572.2100 FAX: 330.572.2102
	SEATING: 5 INTERIOR, 28 EXTERIOR OCCUPANCY: A2 TYPE CONSTRUCTION: TYPE VB - UNPROTECTED		G4.0 SIGNAGE PLAN G4.1 SIGNAGE DETAILS		
	TYPEAREAFACTOROCCUPANTSDINING ROOM187S.F.1:15S.F.(NET)13		TITLE/SITE SHEET COUNT: 7 STRUCTURAL		
REN AVE	QUEUING 40 S.F. 1:5 S.F. (NET) 8 1 KITCHEN 959 S.F. 1:200 S.F. (GROSS) 10 1 OFFICE 72 S.F. 1:100 S.F. (GROSS) 10 1		STRUCTURAL GENERAL NOTES		
	ACCESSORY STORAGE 173 S.F. 1:00 S.F. (GROSS) 1 ACCESSORY RESTROOMS & PASSAGE 180 S.F. 0 (GROSS) 0		S1.0FOUNDATION PLANS2.0WALL FRAMING PLAN		
48236	TOTAL		S3.0 ROOF FRAMING PLAN S4.0 STRUCTURAL DETAILS		
TULUU	PROJECT	SUMMARY	S4.1 STRUCTURAL DETAILS S4.2 STRUCTURAL DETAILS S4.2 STRUCTURAL DETAILS		
			S4.3 STRUCTURAL DETAILS S5.0 CANOPY/AWNING BLOCKING ELEVATIONS STRUCTURAL SHEET COUNT: 9		
	# PHONE LINES: 25 PAIR CABLE IN 2" CONDUIT		-		
	ELECTRIC SERVICE:600 AMPS / 3 PHASE / 120-208 VOLTGAS:785,000 BTUH		CIVIL SEE CIVIL DRAWINGS FOR SHEET INDEX.		
\mathbf{N}	WIND SPEED: 90 M.P.H. / EXPOSURE B EARTHQUAKE ZONE: D		ARCHITECTURAL		
\mathcal{A}	ROOF LIVE LOAD: 25 P.S.F.		A1.0 FLOOR PLAN A1.1 DOOR & WINDOW ELEVATIONS & SCHEDULES		
	DESIGN CRITERIA		A2.0 EQUIPMENT AND SEATING PLAN A2.1 EQUIPMENT SCHEDULE		
			A3.0 ROOF PLAN A4.0 EXTERIOR ELEVATIONS		
		_	A4.1EXTERIOR ELEVATIONSA5.0BUILDING SECTIONS		
	CURRENT ZONING R1, SINGLE FAMILY RESIDENTIAL	- FOR TACO BELL	A5.1BUILDING SECTIONSA5.2WALL SECTIONS		OF MICON
	B2, LOCAL BUSINESS & RESIDENTIAL B4, GENERAL BUSINESS	- USE/APPROVAL ONLY BUILDING S.F.: 1,772 S.F.	A5.3 WALL SECTIONS A5.4 WALL SECTIONS		MARK OF
	B4, GENERAL BUSINESS		A6.0CONSTRUCTION DETAILS ROOFA6.1CONSTRUCTION DETAILS DOOR/WINDOW		SALOPEK *
		– INT. SEATING: 5 – EXT. SEATING: 28	A6.2 CEILING DETAILS A6.3 FINISH DETAILS		License No. *
		- KIOSK COUNT: 4 D.M.B.: LTO DT DMP: YES	A6.4 CONSTRUCTION DETAILS INTERIOR A7.0 FLOOR FINISH PLAN		Que elle XIX
ТМ		DT DPB: NO	A7.1REFLECTED CEILING PLANA7.2FINISH SCHEDULEA8.0INTERIOR ELEVATIONS DINING ROOM		02/20/23
			A8.0 INTERIOR ELEVATIONS DIVING ROOM A8.1 INTERIOR ELEV. ENLARGED RESTROOMS & OFFICE PLAN A8.2 INTERIOR ELEVATIONS KITCHEN		
	LEGAL DES	SCRIPTION	A8.3 INTERIOR ELEVATIONS KITCHEN ARCHITECTURAL SHEET COUNT: 24		
ROOM NAME ELEV. LETTER	OWNER	ARCHITECT	ACCESSIBILITY		
SHEET NUMBER X DOOR NUMBER	YUM! BRANDS, INC. 1900 COLONEL SANDERS LANE LOUISVILLE, KY 40213	GPD GROUP, PROFESSIONAL CORP. 520 S. MAIN STREET, SUITE 2531 AKRON, OH 44311	ADA1.0 ACCESSIBILITY REQUIREMENTS ADA1.1 ACCESSIBILITY REQUIREMENTS		
B WINDOW NUMBER / DECOR ITEM NUMBER	CONTACT: STEVE PULCHEON PHONE: 949.863.3864	CONTACT: SARAH MCGOWAN PHONE: 330.572.2100	ACCESSIBILITY SHEET COUNT: 2		DATE REMARKS
KEY NOTE NUMBER	CONSTRUCTION MANAGER	STRUCTURAL ENGINEER	MECHANICAL M1.0 MECHANICAL SCHEDULES AND NOTES		11.07.22 Issued for Construction
CEILING HEIGHT (X-000) EQUIPMENT NUMBER	YUM! BRANDS, INC. 1900 COLONEL SANDERS LANE LOUISVILLE, KY 40213	GPD GROUP, PROFESSIONAL CORP. 520 S. MAIN STREET, SUITE 2531 AKRON, OH 44311	M2.0DUCT AND DIFFUSER PLANM2.1MECHANICAL ROOF PLAN		1 11.07.22 Bulletin #1
BLDG. SECTION SHEET	CONTACT: STEVE PULCHEON PHONE: 949.863.3864	CONTACT: SARAH MCGOWAN PHONE: 330.572.2100	M3.0HOOD DETAILS AND SECTIONSM4.0MECHANICAL DETAILS		
DETAIL NUMBER	CIVIL ENGINEER	M/E/P ENGINEER GPD GROUP, PROFESSIONAL CORP.	M5.0 CONTROLS DETAILS MECHANICAL SHEET COUNT: 6		CONTRACT DATE: 02.28.22
DIRECTION OF DETAIL	GPD GROUP, PROFESSIONAL CORP. 520 S. MAIN STREET, SUITE 2531 AKRON, OH 44311	520 S. MAIN STREET, SUITE 2531 AKRON, OH 44311	PLUMBING P1.0 PLUMBING SCHEDULES AND NOTES		BUILDING TYPE: END. MED20 PLAN VERSION: MARCH 2021
DETAIL SHEET REVISION NUMBER INDICATES SUSTAINABLE DESIGN	CONTACT: SARAH MCGOWAN PHONE: 330.572.2100	CONTACT: SARAH MCGOWAN PHONE: 330.572.2100	P1.0 PLOMBING SCHEDULES AND NOTES P2.0 WASTE AND VENT PLAN P3.0 WATER AND GAS PLAN		BRAND DESIGNER: DICKSON
.0" BLDG. HEIGHT	GEOTECHNICAL ENGINEER	LANDSCAPE ARCHITECT	P4.0 PLUMBING ROUGH-IN PLAN P5.0 RISER DIAGRAMS		SITE NUMBER: 314481
EV. REFERENCE POINT	INTERTEK-PSI 37483 INTERCHANGE DRIVE FARMINGTON HILLS, MI 48335	GPD GROUP, PROFESSIONAL CORP. 520 S. MAIN STREET, SUITE 2531 AKRON, OH 44311	P6.0 PLUMBING DETAILS PLUMBING SHEET COUNT: 6		STORE NUMBER: 454078 PA/PM: SM
REFER TO STRUCTURAL, MECHANICAL, PLUMBING AND ELECTRICAL SHEETS FOR SPECIFIC SYMBOLS	CONTACT: LARISA NOURI PHONE: 248.957.9911	CONTACT: SARAH MCGOWAN PHONE: 330.572.2100	ELECTRICAL		DRAWN BY.: RS
GENERAL DRAWING SYMBOLS	PROJECT D	DIRECTORY	E1.0SITE ELECTRICAL PLANE2.0ELECTRICAL ONE LINE DIAGRAMS AND LEGEND		JOB NO.: 2020088.03
Shores			E2.1 ELECTRICAL SCHEDULES E2.2 ELECTRICAL SCHEDULES		TACO BELL
Harper Woods	SEWER	TELEPHONE	E3.0 ELECTRICAL POWER PLAN E3.1 ENLARGED POWER PLAN AND DETAILS		18550 E. WARREN AVE
lack Ave	DETROIT DWSD PHONE: 313.964.9232	AT&T PHONE: 800.244.4444	E3.2 ELECTRICAL POWER ROOF PLAN E4.0 LIGHTING PLAN AND DETAILS E5.0 COMMUNICATIONS PLAN		DETROIT, MI 48236
Anoroes Rd			E5.0COMMUNICATIONS PLANE6.0ELECTRICAL DETAILS - TBCCBE6.1ELECTRICAL DETAILS - TBCCB		
s Cook Rd 2			E7.0 ELECTRICAL DETAILS E7.1 ELECTRICAL DETAILS		
Ascension St. 🖓 💑	CHARTER TOWNSHIP OF BROWNSTOWN 21313 TELEGRAPH RD. BROWNSTOWN, MI 48183		ELECTRICAL DETAILS ELECTRICAL SHEET COUNT: 13		TACO BÈLL.
Ave Game Ave Country Club of Detroit	CONTACT: WILLIAM TURNER PHONE: 734.675.4000		SCOPE OF WORK		
The second secon	GAS DTE ENERGY		SW1.0 SCOPE OF WORK SW2.0 INSTALLATION START-UP PRE-COMM CHECK LIST		ENDEAVOR 2.0
CORNERSTONE CORNE CORNERSTONE CORNE CORNERSTONE CORNE	ONE ENERGY PLAZA DETROIT, MI 48226		SW2.1BALANCING AND COMISSIONING SEQUENCESCOPE OF WORK SHEET COUNT: 3		TITLE SHEET
an a	PHONE: 313.235.4400				
Cadieux Cafe V Part Range Range Part Part Part Part Part Part Part Part	ELECTRIC DTE ENERGY				
pad uneilli pad uneilli pad	ONE ENERGY PLAZA DETROIT, MI 48226		SPECIFICATIONS		
Google Map data ©2022 Google United States Terms Privacy Send feedback	PHONE: 313.235.4400				T1.0
VICINITY MAP	UTILITY CONTACTS		SHEET INDEX		PLOT DATE: 2/13/2023 2:49:36 PM

APPROVED

UTILITY CONTACTS